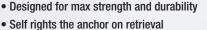
HEAVY DUTY BOWSPRITS








- · Rollers easy removed and replaced
- (note: this only applies to Bowsprit range up to W3-4)
- · Duel roller prevents bruising & chaffing of the anchor rope
- . Its design suits or can be adapted to most boats
- · Wide ranges of sizes available
- 3 years warranty (excluding rollers)

Sarca Bowsprits come in wide variety of sizes suitable for small tinnies up to super yachts.



BOWROLLER AND ANCHOR SAND AND ROCK COMBINATION ANCHOR



- SARCA Bow Rollers are HEAVY DUTY designs for rugged use with winches
- They will accept MOST ANCHOR DESIGNS
- . With assured SELF-Launching they make DEPLOYING your anchor SAFE and EASY
- They SELF-ALIGN and SELF-RIGHT your anchor on RETRIEVAL
- Produced in 316 STAINLESS STEEL and MARINE GRADE ALLOY

LONGER BOW ROLLERS ARE AVAILABLE SUCH AS: W3-4B or W3-4C



BOAT SIZE (Metres)	ANCHOR SIZE And TYPE	BOW ROLLER SIZE
2.5- 3.5	Super Sarca .5	A1 - 2
4.7	No. 1 SARCA OR No.1 EXCEL	WA1 - 2
5	No. 2 SARCA OR No.1 EXCEL	WA1 - 2
6	No.3 SARCA	W3 - 4 A
6	No.2 EXCEL	WA1 - 2
7.6	No.3 SUPER SARCA	W3 - 4 A
7.6	No.3 EXCEL	W3 - 4 A

Rope and chain kits











Deck roller





AUSTRALIAN MADE AND DESIGNED **ANCHOR WINCHES**



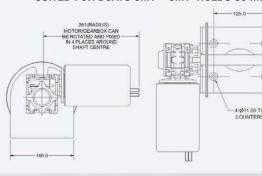
- 316 STAINLESS STEEL
- 316SS SOLID MACHINED SHAFTS (NOT PIPE)
- INDUSTRIAL RATED DC MOTORS 4 BRUSH **DESIGN LONGER LIFE IP66 RATED**
- 5MM CLEARANCE BETWEEN DRUM AND FRAME (LESS CHANCE OF ROPE TANGLES)
- STAINLESS STEEL BEARINGS ON OPPOSITE **SIDE (NOT BUSHES)**
- MACHINE DRUM EDGES
- **4 BEARING DRUM SUPPORT**

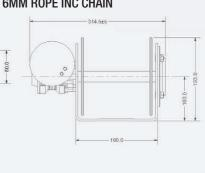
All electrics included (except cable) | Distributor wholesale pricing | 10 models available



TW180 COMPACT WINCH 800 WATT 4 BRUSH DC MOTOR SUITED FOR BOATS 3MT - 5MT HOLDS 50 MET OF 6MM ROPE INC CHAIN



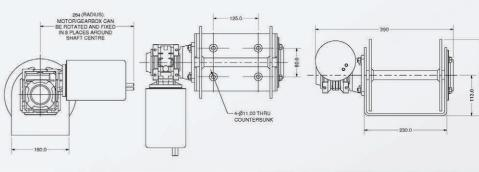




Tuff Winch Model 200



TW200 WINCH 1000 WATT 4 BRUSH DC MOTOR SUITED FOR BOATS 4 -7MT HOLDS 65 MET OF 6MM ROPE INC CHAIN







AUSSIE MADE AND OWNED



Tuff Winch Model 200 (HD)

TW200 HEAVY DUTY 1000 WATT 4 BRUSH DC MOTOR
SUITED FOR BOATS 4MT – 7MT HOLDS 65 METRES OF 6MM ROPE INC CHAIN





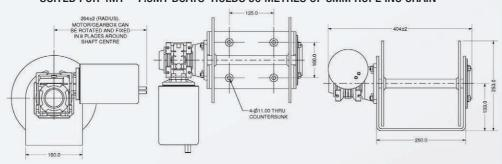




Tuff Winch Model 240

TW240 WINCH 1000 WATTS 4 BRUSH DC MOTOR SUITED FOR 4MT - 7.5MT BOATS HOLDS 90 METRES OF 8MM ROPE INC CHAIN

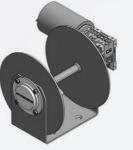




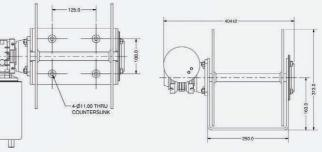
Tuff Winch Model 240 (HC)

TW240HC HIGH CAPACITY 300MM DRUM 1500 WATT 4 BRUSH DC MOTOR SUITED FOR 5MT - 8MT BOATS HOLDS 120 METRES OF 8MM ROPE AND CHAIN










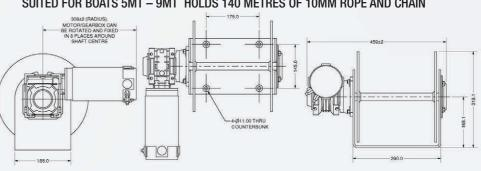


Billiet Flankes with oversized bearings

Tuff Winch Model 300



TW300 WINCH 2000 WATTS 4 BRUSH DC MOTOR - 9MT HOLDS 140 METRES OF 10MM ROPE AND CHAIN



Tuff Winch Model 400

TW400GG 3000 WATT 4 BRUSH DC MOTOR - SUITED FOR CATS, AND LARGE BOATS UP TO 10 METRES. HOLDS 200 METERS OF 12MM ROPE AND CHAIN



